MANUFACTURED CONTROVERSY REGARDING SOURCES OF EXPOSURE TO BPA AND MEASUREMENT OF BPA IN HUMAN SERUM

Frederick vom Saal Division of Biological Sciences University of Missouri-Columbia, USA

Funded by research grants from the National Institute of Environmental Health Sciences and The Passport Foundation

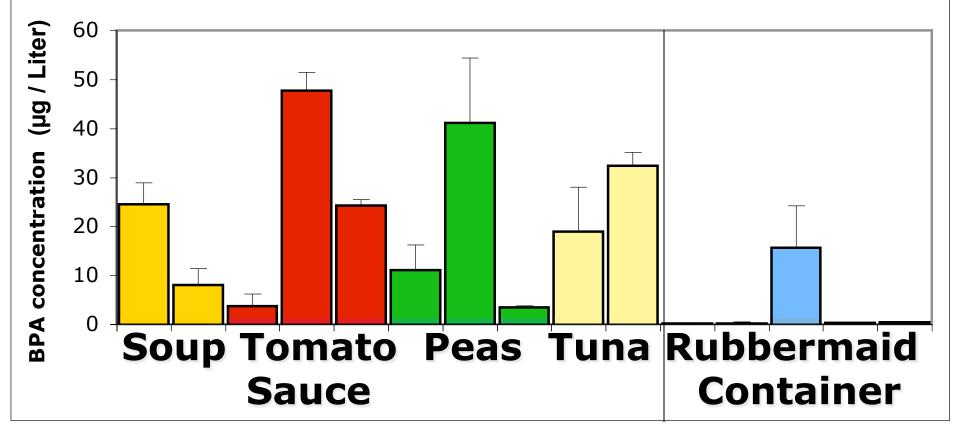
Bisphenol A Research Needs: Determine Sources of Human Exposure

- Human data suggests continuous exposure: Oral (buccal/sublingual) and gastrointestinal: Food and beverages - can lining, packaging, storage containers.
 - **Transdermal: thermal paper**
 - Water drinking, bathing
 - Inhalation: associated with dust
 - How many other unknown sources?

BPA Expert Panel Consensus Statement Sponsored by: NIEHS / EPA Chapel Hill, NC, November 2006 vom Saal et al. Reprod. Toxicol. 2007

LEACHING OF BISPHENOL A INTO WATER FROM CANS AND A FOOD CONTAINER

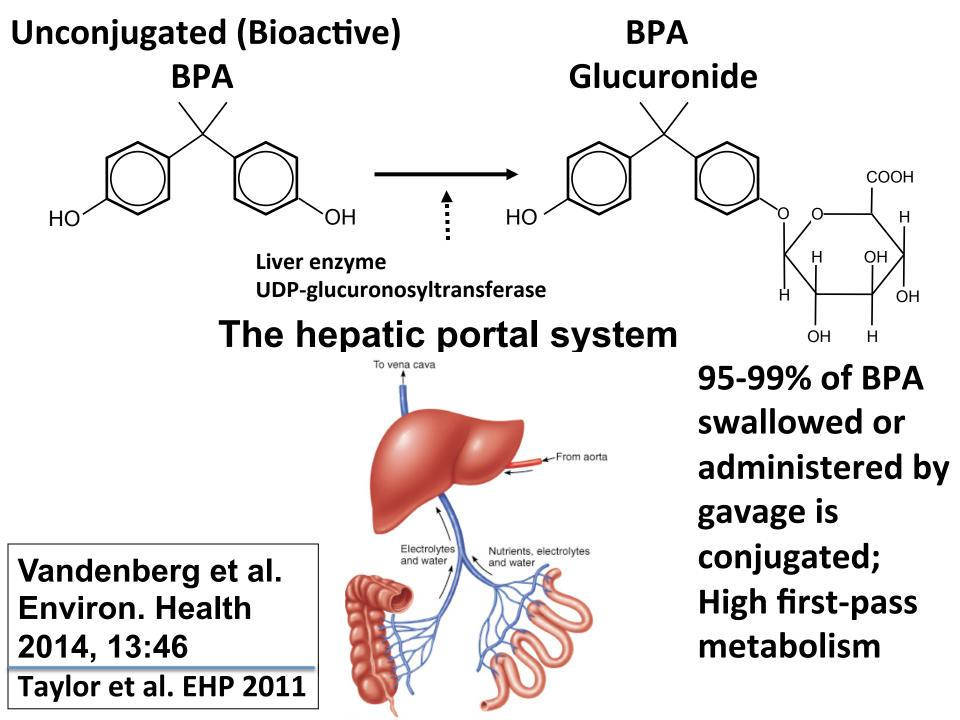
Bisphenol A Concentration in Solution after 24 Hours



Cans

Polycarbonate

Talsness, Andrade, Kuriyama, Taylor, vom Saal Phil. Trans. Royal Soc. B, 2009



SOURCE OF CONTROVERSIES ABOUT ROUTES OF EXPOSURE TO BPA

CERHR NTP BPA PANEL FINAL DRAFT 11/07, Page 122

"The Panel concluded that injection studies ... would produce irrelevantly high internal doses of the active parent compound, and would tend to produce "false positive" effects from the point of view of the human oral situation. The intent ... is to limit the impact of those studies..."

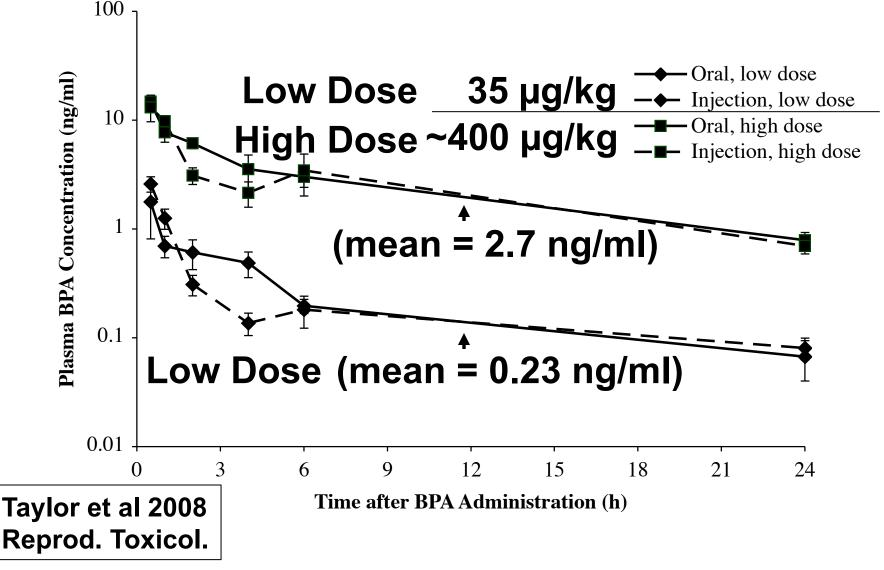
Actual impact in adult – injection results in about 10-fold higher BPA

Fred vom Saal, Public comment to CERHR Panel, November, 2007

The decision by the CERHR BPA panel to discount studies that did not involved feeding pregnant females or newborns is not supported by the published science.

The decision to disregard non-oral studies by 3 members of The CERHR panel (2 worked for industry) led to a significantly lower estimate of BPA hazard in the final NTP report on BPA.

PLASMA UNCONJUGATED BISPHENOL A IN NEONATAL MICE DOES NOT DIFFER AFTER FEEDING OR SUBCUTANEOUS INJECTION



Scientists rebut federal finding on baby safety Milwaukee Sentinel Journal Suzanne Rust January 22, 2008

- Letter from CERHR Panel chair to Suzanne Rust regarding the findings reported in Taylor et al 2008 and the panel's decision to disregard non-oral studies
- Robert Chapin, the chairman of the CERHR BPA panel, and an executive at Pfizer, said:
- the new research "stands in contrast to a number of other studies that show the opposite." He said it was those other studies that led us to the logical conclusion we reached." When asked to supply the citations for those studies, he said he could not remember them offhand.

Effects of Life Stage

PREDICTION:

 There is a low rate of metabolism of BPA in early life

BPA Expert Panel Consensus Statement Sponsored by: NIEHS / EPA Chapel Hill, NC, November 2006 vom Saal et al. Reprod. Toxicol. 2007

EUROPEAN FOOD SAFETY AUTHORITY (EFSA) 2008

- "The EFSA Panel considers that there is sufficient capacity in the neonate to conjugate BPA at doses below 1 mg/kg bw." (Primary consultant and EFSA Panel member: Wolfgang Dekant;
 - Paid by: Polycarbonate/BPA Global Group)

<u>LETTER TO EFSA (2008)</u>

This argument of the Panel ... cannot be accepted at all.

Dr. Andreas Gies, Director, Environmental Health German Environment Agency

<u>RESPONSE FROM EFSA TO Dr. Andreas Gies</u> <u>German Environmental Agency (2008)</u>

"The high blood levels for free BPA reported in these [biomonitoring] studies are not consistent with ... estimated levels of exposure through the diet by EFSA."

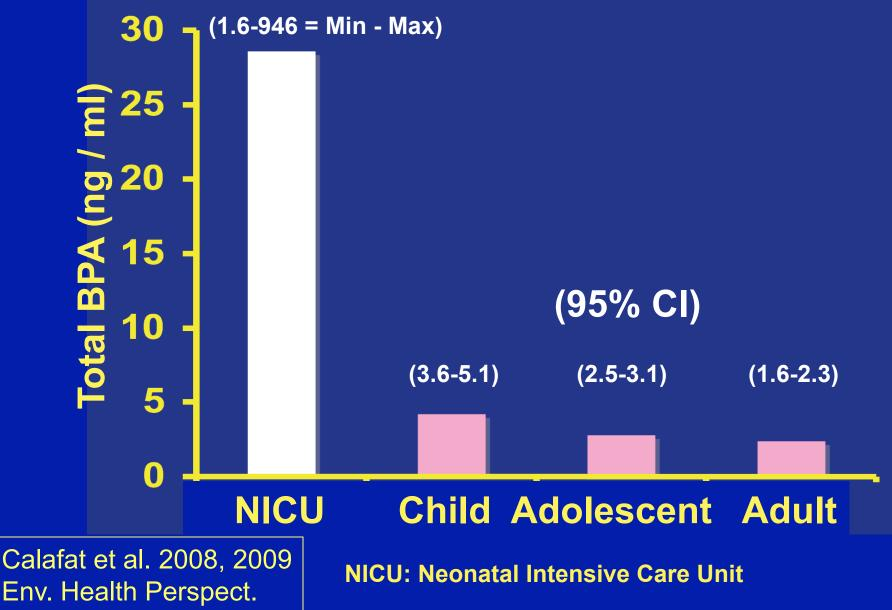
[the biomonitoring studies referred to by EFSA were later reviewed by Vandenberg et al. EHP 2010]

MEETING OF GERMAN ENVIRONMENT AGENCY MARCH, 2009 TO INVESTIGATE FINDINGS FROM EUROPEAN FOOD SAFETY AUTHORITY (EFSA) RISK ASSESSMENT ON BPA (EFSA decisions were rejected)

• "The participants commented that the model used in the EFSA risk assessment was not consistent with the current experimental data and therefore consideration should be given to modifying the model."

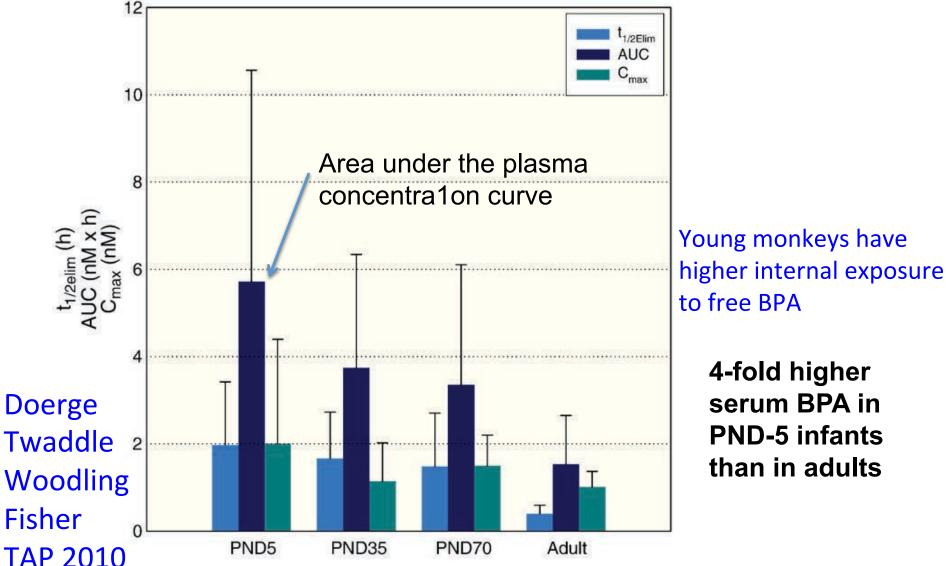
A. Gies, B. Heinzow, H. Dieter and J. Heindel Int. J. Hyg. Environ. Health 212:693–696, 2009

BISPHENOL A IN URINE OF PREMATURE INFANTS, CHILDREN, ADOLESCENTS AND ADULTS (CDC)



FDA STUDY OF SERUM BPA AFTER AN ORAL GAVAGE DOSE

Abstract: "No age-related changes were seen in internal exposure metrics for aglycone [unconjugated] BPA in monkeys."



Do Not Believe What You Read in the Abstract!

 "We have learned that newborn and young rodents have significant age-dependent differences in metabolic capabilities, resulting in their not being able to metabolize BPA as well as adult rodents do and thus being exposed to higher levels internally; this is not the case for nonhuman primates (Doerge et al. 2010)."

Birnbaum et al. EHP Editorial July, 2013

ESTIMATE UNDETECTABLE UNCONJUGATED BPA IN HUMAN SERUM BASED ON BACK-CALCULATION FROM URINE TOTAL BPA AND ALL EXPOSURE TO BPA MODELED BY GAVAGE



Available online at www.sciencedirect.com



Toxicology and Applied Pharmacology 228 (2008) 114-134

Toxicology and Applied Pharmacology

www.elsevier.com/locate/ytaap

Review

Human exposure to bisphenol A by biomonitoring: Methods, results and assessment of environmental exposures

Wolfgang Dekant a,*, Wolfgang Völkel b

^a Department of Toxicology, University of Würzburg, Germany ^b Bavarian Health and Food Safety Authority, Environmental Medicine/Biomonitoring, Munich, Germany

Received 5 September 2007; revised 27 November 2007; accepted 2 December 2007 Available online 14 December 2007

> Journal of Exposure Science and Environmental Epidemiology (2008) 18, 608–615 © 2008 Nature Publishing Group All rights reserved 1559-0631/08/\$30.00

www.nature.com/jes

Bisphenol A (BPA) daily intakes in the United States: Estimates from the 2003–2004 NHANES urinary BPA data

JUDY S. LAKIND^a AND DANIEL Q. NAIMAN^b

^aLaKind Associates, LLC, Catonsville, Maryland, USA ^bDepartment of Applied Mathematics and Statistics, The Johns Hopkins University, Baltimore, Maryland, USA

This work was supported by the Polycarbonate/BPA Global Group.

BPA Absorption and Bioavailability

These can only be determined by measuring unconjugated BPA in serum not by back-calculating and estimating from total BPA in urine.

- **Absorption:** movement of BPA from the site of administration into the blood which drains the site of administration.
- Bioavailability: the amount of BPA which actually gains access to the systemic (arterial) circulation without being metabolized.

INDUSTRY AND FDA CLAIM THAT CONTAMINATION BY ENVIRONMENTAL BPA INVALIDATES SERUM BPA DATA

There was no evidence of BPA contamination in assay or field blanks collected alongside the biological samples.

vom Saal and Welshons, Mol. Cell Endocrinol, 2014 Vandenberg et al. Environ. Health 2014 13:25

PUBLISHED STATEMENTS THAT HUMAN SAMPLES ARE CONTAMINATED WITH ENVIRONMENTAL BPA ARE FALSE

"A significant body of evidence has shown that contamination from ubiquitous environmental sources of BPA during sample collection, storage, and analysis has a propensity to introduce artifactual aglycone BPA in extracts from blood and tissues."

References Cited

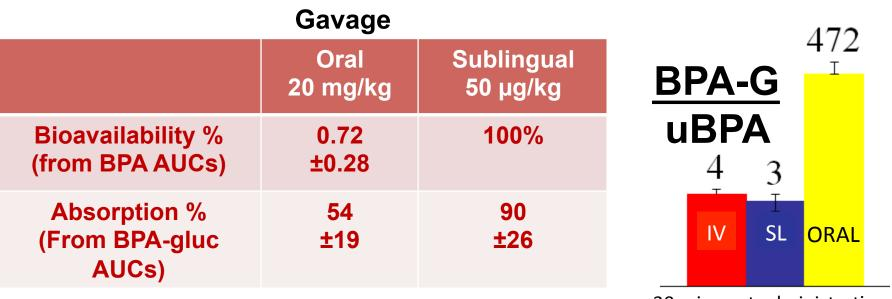
Doerge et al., 2012; Koch et al., 2012; Markham et al., 2010;

Salgueiro-González et al., 2012; Teeguarden et al., 2011;

Twaddle et al., 2010; Vandentorren et al., 2011; Völkel et al., 2002

Patterson, T. A., N. C. Twaddle, C. S. Roegge, R. J. Callicott, J. W. Fisher and D. R. Doerge (2012). Concurrent determination of bisphenol A pharmacokinetics in maternal and fetal rhesus monkeys. Toxicol Appl Pharmacol Online.

Bioavailability in Plasma of BPA by sublingual, gavage (oral) or IV administration in dogs



30 min post administration

Conclusion:

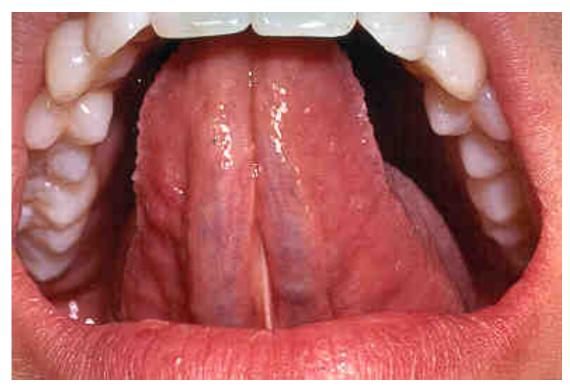
A very high ratio of conjugated BPA / unconjugated BPA in blood is only seen after gavage administration.

V. Gayrard et al. EHP 2013

Buccal/Sublingual absorption

Buccal/Sublingual absorption is similar to IV injection and bypasses the hepatic first-pass conjugation effect.

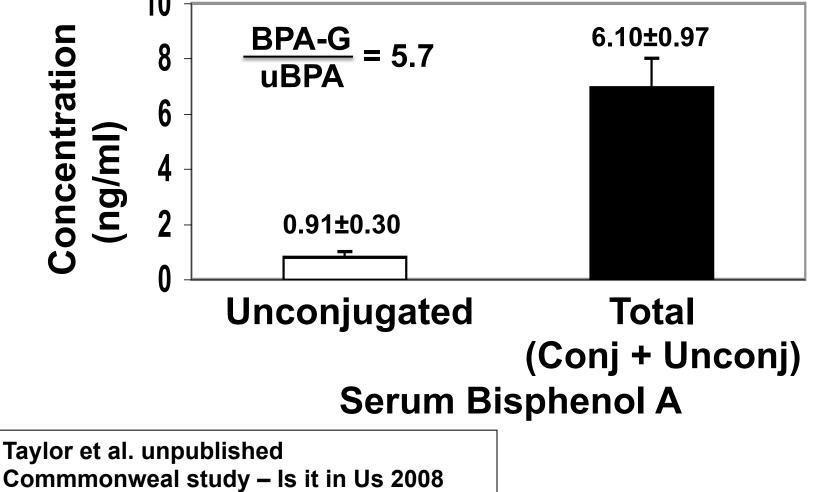
• sublingual (SL) = under tongue



UNCONJUGATED AND TOTAL BISPHENOL A IN SERUM FROM 33 ADULTS IN THE USA

2.82±0.43 Urine Total BPA (µg BPA / g Creatinine)

Estimate – 92% of exposure was not from GI absorption

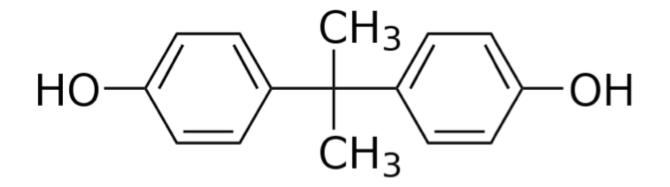


QUESTION

WHAT IS A NON-ORAL SOURCE OF EXPOSURE TO BPA THAT EXPLAINS THE HIGH BLOOD LEVELS OF UNCONJUGATED BPA BEING REPORTED IN BIOMONITORING STUDIES?

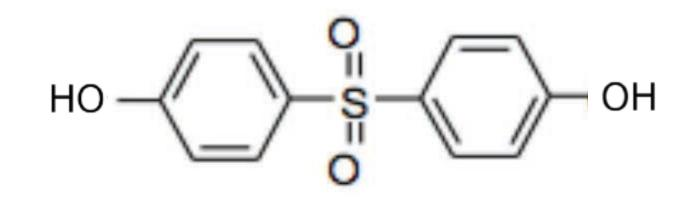


BISPHENOL A - BPA



BISPHENOL S - BPS

Π.

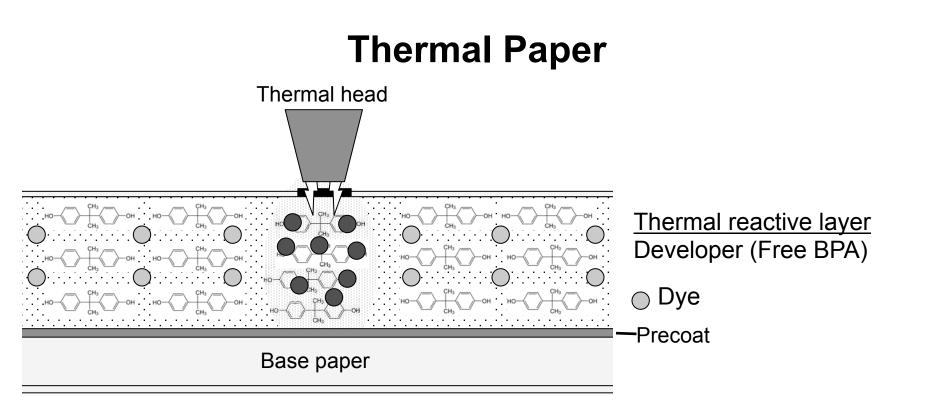


BPA and BPS Extracted from Thermal Receipts

Table 1. BPA and BPS concentrations in 50 thermal paper receipt samples.

Chemical in paper	mg/g receipt	mg/8×12 cm receipt
BPA-positive (44%)	19.6±1.0	9.0±0.4
	(11.5-26.3)	(6.1–11.3)
BPS-positive (52%)	23.5±0.7	10.8±0.3
	(15.2–30.1)	(7.1–13.2)

BPA USED AS A DEVELOPER IN THERMAL PAPER



Hormann et al. Plos One, 2014

PERSONAL CARE PRODUCTS CONTAIN DERMAL PENETRATION ENHANCING CHEMICALS

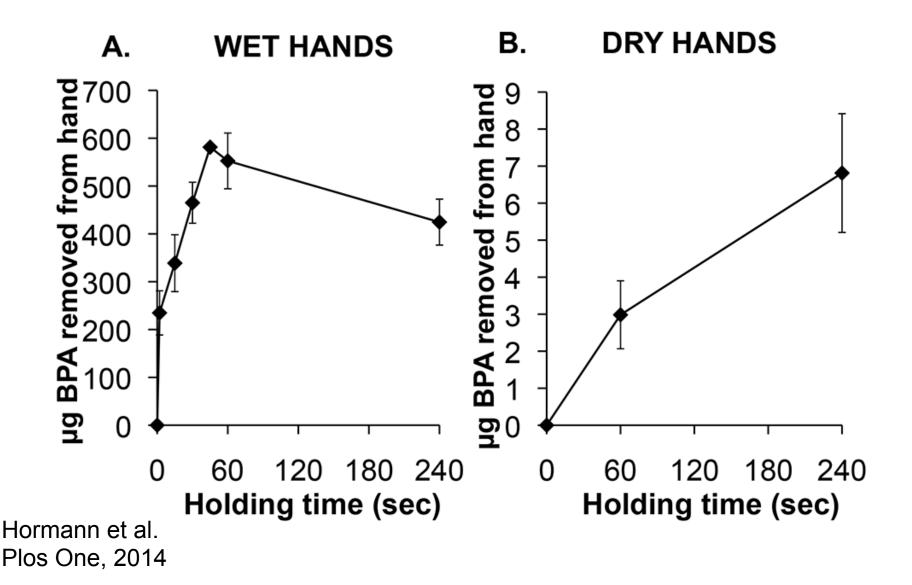
<u>ALSO IN</u>: Handcreams Sunscreens Soaps



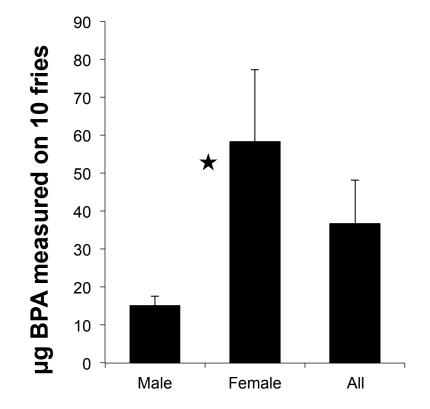
My Hand After Using Hand Sanitizer and Holding a Thermal Receipt



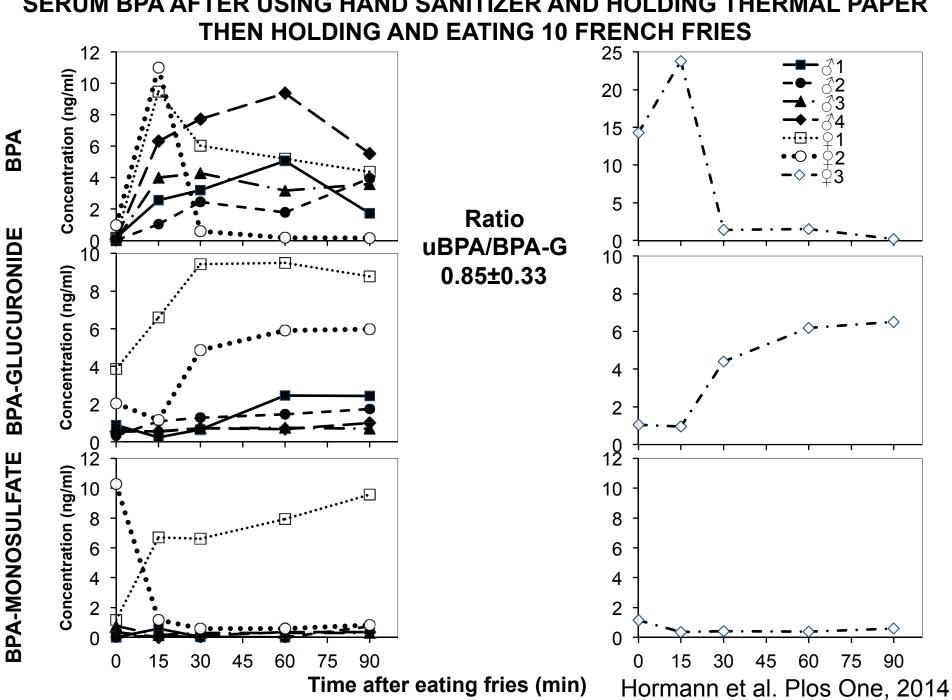
BPA Transferred to Dry Hands or Wet Hands After Using Hand Sanitizer



BPA Transferred from Hands to 10 French Fries After Using Hand Sanitizer



Hormann et al. Plos One, 2014



SERUM BPA AFTER USING HAND SANITIZER AND HOLDING THERMAL PAPER

HUMAN BLOOD LEVELS OF BPA

- Most humans are exposed to BPA
- Mean levels in adults and fetuses are
 <u>1 3 ppb (1 3 ng/ml or 4 13 nM)</u>

[Thermal receipts – average serum uBPA = 4 ng/ml]

These levels are higher than levels that cause adverse effects in human and animal cells and in animal experiments.

BPA Expert Panel Consensus Statement vom Saal et al. Reprod. Toxicol. 2007

Components of Chemical Risk Assessments

- 1. Hazard assessment
- 2. Dose-response evaluation
- 3. Exposure assessment
- 4. Risk characterization
- 5. Risk management

EXPOSURE ASSESSMENT Current Practice:

Routes of exposure not know for chemicals used in many products (confidential information).

Need:

Public disclosure of chemicals used in products

CONCLUSIONS

- The estimates of total daily BPA exposure by regulatory agencies have not taken into account dermal exposure from thermal receipt paper or sublingual absorption as major exposure routes.
- The equipment we used used to collect blood and urine in an accredited medical facilities is not a source of contamination of BPA. [ONLY THE FDA HAS A CONTAMINATED ASSAY]
- The levels of serum unconjugated BPA due to holding thermal paper are in the range associated with diseases that have been increasing over the last few decades.